



TORNADO[®] Rotary Lobe Pumps

The service-friendly rotary lobe pump, constructed according to the principle "full service in place"

Pumps & Systems

TORNADO®

MAXIMUM SERVICE FRIENDLINESS MEETS HIGH PERFORMANCE

NETZSCH TORNADO® self-priming, valveless, positive displacement pumps can be optimally customised to meet specific process and application requirements. They can be used for almost any media on intermittent, continuous or dosing applications.

TORNADO[®] pumps are particularly service and maintenance friendly; all parts that come into contact with the media are directly accessible without dismantling the pipework or disconnecting the drive. Their advantages are small space requirements due to their compact design, high performance and maximised operational reliability, and the physical separation between the pump head and bearing housing.







Functioning principle

The TORNADO® rotary lobe pump is a positive displacement pump. The pumping action is generated by the contra-rotation of two rotors within the pump chamber which are synchronised externally. The media enters the pump chamber through the inlet port and is carried around the chamber by the rotors to the outlet port where it is discharged.

Characteristics

- Valve free construction
- Self priming
- Suitable for any kind of liquid including media containing gas, solids or fibrous matter
- Suitable for lubricating and non lubricating media
- Pumping media with high or low viscosity
- Handling shear sensitive fluids
- Operating at temperature up to 100°C
- Reversible operation
- Can be serviced without disconnecting pipework
- Tolerance of dry running

The newly developed TORNADO® T2

REVOLUTIONARY IN DESIGN AND CUSTOMER BENEFIT

PROCESS OPTIMISATION

RELIABLE

COMPACTNESS



OPERATIONAL SAFETY

COST-EFFECTIVENESS

EASE OF SERVICE

MAINTENANCE-FREE

Reliability

"The best maintenance is no maintenance"

We have perfected the rotary lobe pump concept by incorporating the tried, tested and proven NETZSCH core competence in the design and manufacture of engineered rubber solutions for the new TORNADO® T2. During the entire pumping cycle only elastomer and metal component surfaces interface within the pump; elastomer to elastomer component surface interfaces, which suffer from excess wear and generate heat, are completely eliminated. Having these dissimilar materials for the static and dynamic pump head components, the elastomeric surfaces are subjected to a lower dynamic loading resulting in less plastic deformation and stress which in turn reduces wear and extends operational life. The use of high guality sealed for life bearings, selected for their load carrying characteristics and long life, combined with the tooth belt drive result in a drive train that can be considered maintenance-free.

Ease of service

"Full Service In Place instead of Maintenance In Place"

The innovative design of the TORNADO[®] T2 provides quick and easy access to the pump chamber, including the inlet and outlet ports, by simply removing the cover plate. This provides improved access for inspection, cleaning, service and replacing parts.

Compactness

"Efficiency in the smallest space"

The innovative design concept of incorporating a timing belt to synchronise and drive the pumpe means reduced space. The smaller overall dimensions and maintenance in plase represent a cost saving in terms of site utilisation.

Leakage protection

"From GSS¹ to BSS²"

The proven physical separation between pump chamber and bearing housing (GSS) guarantees absolute operational safety (BSS).

¹ GSS = Gearbox Security System ² BSS = Bearing Security System

Environmental awareness

"Green is already our corporate colour"

The weight of the TORNADO[®] T2 has been significantly reduced through the choice of materials and innovative component design. This also means the pump consumes less energy. The reduced power requirement, in parallel with increased pump performance, lowers power consumption and so preserves our environment in a sustainable way. By eliminating the need for oil NETZSCH demonstrate their environmental awareness.

Cost-effectiveness


"Saves resources and saves money"

The revolutionary design of the TORNADO[®] T2 pump head extends the lifetime and improves the performance of the rotors, the elastomer liners and the mechanical seals. By adopting a modular design approach it reduces the cost of wearing parts extending operating life and significantly reducing the life cycle costs (LCC).

Drive options

A range of drive options are available to suit specific application and process requirements. For more information see page 9.

Optimum choice of material YOUR APPLICATION IS THE DECISIVE FACTOR

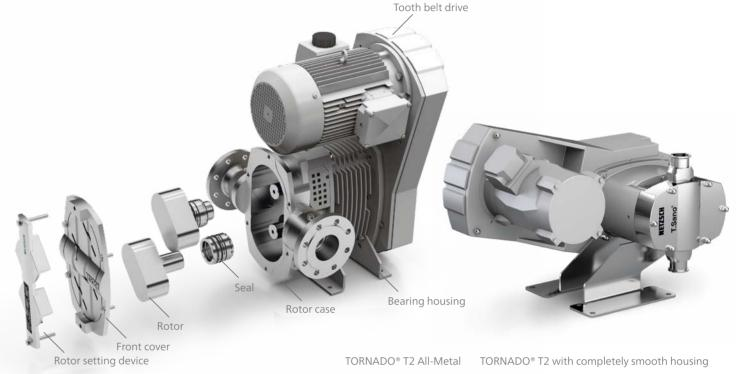


Stability

"The best maintenance is no maintenance"

Plastic deformation and heat generation is reduced by maintaining a uniform elastomeric wall thickness within the pump chamber. Material sections, bearing selection and seal positioning combine to minimize the adverse effects on dimensional changes to pump head geometry due to temperature changes. The design and geometry of the rotors ensures a high level of durability. With the rotor fixing and drive outside of the pump chamber the rotors can have a completely flat continuous front and back face with no dead areas which eliminates the possibility of fibrous

material becoming trapped and compacted. The mechanical seal design and seal face position eliminates dead areas and allows constant circulation of the media around the faces which ensures that the risk of media entrapment and compaction is minimised. The TORNADO® T2 all metal pumps can be manufactured from metals offering higher levels of cleanliness, corrosion or abrasion resistance and can therefore be applied to applications demanding the characteristics of these materials, especially in the low sanitary hygienic or chemical market sectors.



Ease of service

"Full Service In Place instead of Maintenance In Place"

Servicing a rotary lobe pump has never been so easy and all without the need for any special tools. The rotors can be removed and replaced very easily and guickly because they are not bolted or keyed to the shafts within the pump head but fixed with quick-fit non media wetted taper lock assemblies positioned and accessed outside of the pump head. The geometry of the rotors means that they can be fitted and removed independently. There are no keys dictating a unique rotor position which results in faster, easier and cleaner rotor removal and replacement and for rotor

synchronisation a setting device is included as an integral part of the pump front cover. Benefitting from all these features the service time for the TORNADO[®] T2 has been reduced to significantly less than half the time required for servicing a conventional rotary lobe pump. The pre-set cartridge mechanical seals are fitted directly into the rotor and mounted on the shafts as one assembly. There are various cartridge mechanical seals available all of which fit into a common housing allowing for seal upgrades without modification: "Plug and Play".

Process optimisation

"Maximum reliability through design, material and range of mechanical seals"

The revolutionary NETZSCH PRS (Pulsation Reduction System) guarantees an almost pulsation-free discharge that is of benefit in many process applications. Even when used in conjunction with straight bi-lobe rotors, which ensures better solid handling capability and easier maintenance, the NETZSCH PRS provides an almost pulsation-free flow which outperforms the characteristics of complex multi-lobe helical rotors. The pump chamber and mechanical seal design and position eliminates dead areas, where pump media can collect and compact, making cleaning easier, either manually or by CIP.

Surprisingly simple

THE OIL-FREE SYNCHRONISATION WITH A TOOTH BELT DRIVE





Functioning principle

The drive motor transmits power via a double-sided tooth belt which both drives and synchonises the pump shafts. If required, the drive can be used in conjunction with a frequency converter to achieve a specific flowrate or range of flowrates.

Operational safe and oil free

"A new application of tried and tested drive technology"

An accident causing a complete write-off is inconceivable with this pump. We have replaced the timing gears which have to operate in a managed, maintained environment, with a robust and durable synchronising tooth belt drive. This gives smoothness of operation, load dampening, reduced energy loss and less energy loss. eliminates the need for oil. No more oil filling, draining, changing, leakages, spillage or disposal reduces down time and increases operation time and provides a cleaner, safer working environment. The simple design reduces down-time for service; the result is that the pump is back on stream in less time.

Environmental awareness

"TORNADO[®] T2 – the environment friendly pump"

By incorporating a tooth belt drive the pump does not use any oil. There is no chance of any environmental pollution due to spillage or leakage. Our customers benefit from low noise levels and reduced heat in the working area around the pump which corresponds with less energy loss.



Versatile combination – flexible installation – consistent pumping capacity

Both single and double tooth belt drive arrangements are available providing a wide range of speed reduction ratios.

If required a shaft extension for direct in line coupling to electric motor or diesel engine drive is available.

Power take off (PTO) shaft extension for drive from truck or tractor; twin shaft extensions available where reversible operation is required.

Optimum operation AND PROCESS RELIABILITY AND SAFETY

Mechanical seal selection for TORNADO® T2


A pump is only as reliable as its seals. Therefore a range of seals and seal materials are available for the new TORNADO® T2. All seals are of a cartridge design and fit into a common housing allowing for seal upgrades without modification. The seals are positioned with the seal faces directly in the flowpath through the pump chamber.

Mechanical seal typically used for agricultural and environmental applications




- No ingress of the media into the bearing housing in the event of seal failure
- Easy access to seal buffer/ quench and barrier/flush connections
- Visual indicator of seal performance

¹ GSS = Gearbox Security System ² BSS = Bearing Security System







Design and position of mechanical seal: cartridge unit integral with rotor

- Uninterupted and direct flow of media to and around seal faces
- Self draining, no dead areas
- No wear of shafts, since seals are designed as robust cartridge
- Easy assembly and disassembly



Single for steel surfaces

Mechanical seal typically used for industrial and general process applications



Single for SIC or other materials



Double for barrier or flush



Single for buffer or quench

The conventional TORNADO® T1 WITH ITS PROVEN QUALITY

For more than 20 years we have been supplying the classic design NETZSCH TORNADO® T1 rotary lobe pumps. Their extensive use in applications in the Environmental and Energy, Chemical, Pulp and Paper and Oil and Gas sectors for flow rates up to 1000 m³/h demonstrate their high performance. Pump size and specification are precisely tailored to suit the characteristics of the pumped media and the operating requirements. Three series with 12 models available provide for flow rates up 1,000 m³/h at discharge pressures up to 6 bar for both intermittent and continuous operation. For higher discharge pressures customised solutions are available.

Your benefits


- GSS¹ technology for long term reliability
- Maintenance without the need to disconnect the inlet and outlet pipework
- Easy and quick access to the lobes and shaft seals
- Tolerance of running dry

¹ Gearbox Security System

NETZSCH GSS technology (GSS = Gearbox Security System) – Long-term reliability

The classic TORNADO[®] T1 rotary lobe pump is of optimal design for each application based on the knowledge and experience gained by NETZSCH over many decades of development, design, manufacture and supply of positive displacement pumps into all industries. This experience has founded the development of the NETZSCH GSS technology (Gearbox Security System), which significantly extends operational reliability by physically separating the pump chamber and gearbox.

Your benefits



Tar43Cl 67

Series TORNADO® XLB


Series TORNADO® XB

Series TORNADO® MB

Seals are critical to satisfactory pump performance and the TORNADO® T1 is available with a range of highly engineered sealing solutions designed and selected to extend pump operating life.



Classic single acting seal



Single and double for buffer or quench for industrial

The classic TORNADO® T1 THE DESIGN

Pump inlet and outlet adaptors for connection to installation pipework are available in various designs








Straight adaptor

Elbow (90° upwards) adaptor



The rotors – low-pulsation, smooth pumping of all media Rotors in different geometries and materials

S-shaped adaptor







2 lobe straight

3 lobe helical

4 lobe helical

Front Cover

Rotors, cover seal and product seals can be accessed for inspection, service or replacement by simply removing the front cover. Disassembly of the inlet and outlet pipework and pump housing is not necessary.

Wear Plates

Abrasion and chemically resistant, replaceable wear plates are fitted both sides of the rotors.

Rotors

Straight sided or helical rotors are selected to suit individual application requirements. Rotors are available as bi-lobe, tri-lobe or four-lobe and a wide range of materials is available.

Housing Crescents

Modular construction allows for the crescents to be simply replaced should wear occur. Pump life time can be further extended with the option of replaceable crescent liners.

Seals


Gearbox

Wide range of product seals and materials are available, which are selected to suit individual application requirements. Seal arrangements include easy access connections for seal quench or flush.

Gearbox

The patented gearbox design includes NETZSCH GSS-Technology separating the pump head from the gear box which eliminates cross contamination between the pump media and gear box lubricant.

Range of pump head wetted materials broadens application coverage





Connection options

Adaptors designed to suit specific installations available on request



are selected for the characteristics of the pumped media. Geometries are available for products which are viscous, abrasive or contain solids. Materials tailored to the media characteristics increase the durability of the rotors and extend service life.

The rotor geometry and material

It's the combination that counts

The ideal pump for your application, available with the accessories that protect your process: Accessories to increase the operational safety of both pump and plant and to prevent downtimes

Dry running protector

Quench pot for single mechanical seals

The dry running protection units (STP2A, STP2D) for use with the Tornado rotary lobe pumps operate by monitoring the temperature between rotor and rotor case during normal operation. Should the operating temperature rise over a predetermined set point due to an increase in friction caused by dry running the unit will shut down the pump, thus preventing any damage to the rotor case liner and rotor. The unit controller can be set for two different switch temperatures, for example the first set temperature could be used for the normally pumped media and the second for a different media temperature, for example for a cleaning fluid process.

A quench pot is necessary when the shaft seals need to be operated with a guench, but it is not required that the seal is continuously flushed. The provision of a quench pot would be recommended to prevent dry running of the seals or crystallisation of the pumped media.

Pressurised flush for double mechanical seals

A double mechanical seal must be used in conjunction with a system providing a pressurised flush or thermo-syphon system. The pressurised flush is required to lubricate the seals, cool the seals and seal area and flush contaminants from the seal chamber. The flush liquid should be compatible with the pumped media, lubricating and have a high specific heat capacity. The pressure of the flush should be 2 bar above the pressure acting on the inboard seal from the pump chamber and flow rate of the flush must also be controlled.

Frequency converter

For varying speed and flowrates a frequency converter is available.

Bypass line with relief valve for over pressure protection.






Our product philosophy – your benefit: the best pump for your application

The TORNADO[®] rotary lobe pump is available in three series with each series offering features and specifications meeting specific market needs.



Further accessories

available on request





Market requirements

Over pressure protection

Mobile Versions

TORNADO[®] units used with various drives are also used for mobile versions.

Sanitary/Hygienic

T.Sano® pressures up to 10 bar Brochure NPS · 087

TORNADO® T.Envi®

THE ROBUST PUMP FOR AGRICULTURE AND ENVIRONMENTAL TECHNOLOGY

NETZSCH TO	ORNADO [®] Rota	ry Lobe Pump	s T.Envi® – Op	erating Param	eters						Advantage
Range	Model	Flowrate at nominal speed range (theoretical)**	Speed (nominal) recommended range	Flowrate at max. speed (theoretical)**	Speed max.	pres		Displacement (theoretical)	Flange connections	Pump head materials (wetted)	
		appr. m ³ /h	rpm	m³/h	rpm	b	ar	l/r	mm/ANSI	material	Oil-free tono dead a
Τ1	MB-1	3 to 14	100 to 500	23	800	6/	/8	0,47	65/2,5″	metal/elastomere*	attached o pump cha
T1	MB-2	4 to 20	100 to 500	32	800	6/	/8	0,67	80/3″	metal/elastomere*	 lobe change
Т2	04/45 08/45	8 to 39	100 to 500	45	600	4/6	8/10	1,27	80/3″	metal/elastomere*	1/4 of the
Т2	03/70 06/70	12 to 58	100 to 500	70	600	3/5	6/8	1,90	100/4″	metal/elastomere*	Pulsation-
Т2	04/100 08/100	16 to 82	100 to 500	100	600	4/6	8/10	2,74	125/5″	metal/elastomere*	construction
T2	03/140 06/140	24 to 119	100 to 500	140	600	3/5	6/8	3,95	125/5″	metal/elastomere*	solids-lade
T2	08/200	41 to 161	100 to 500	200	600	8	3	5,72	150/6″	metal/elastomere*	conveyed
T2	06/300	60 to 226	100 to 500	300	600	6	5	7,95	200/8″	metal/elastomere*	 Also in mo available v
Τ1	XLB-2	30 to 151	100 to 500	166	550	4/	/6	5,03	150/6″	metal/elastomere*	heated fro
T2	04/200 08/200	41 to 161	100 to 500	200	600	4/6	8/10	5,7	150/6″	metal/elastomere*	The design
Τ1	XLB-3	43 to 214	100 to 500	235	550	4/	/6	7,12	150/6″	metal/elastomere*	according request
T2	03/300 06/300	50 bis 240	100 to 500	270	550	3/5	6/8	7,95	200/8″	metal/elastomere*	
Τ1	XLB-4	60 to 302	100 to 500	332	550	4/	/6	10,06	200/8″	metal/elastomere*	
Τ1	XLB-6/2	121 to 604	100 to 500	604	500	4/	/5	20,12	250/10″	metal/elastomere*	
Τ1	XLB-8/2	181 to 905	100 to 500	905	500	3/	/5	30,18	250/10″	metal/elastomere*	

* Temperature, depending on elastomer: 100° C, custom-made: 140° C

** Each flow rate can generally be covered with the conventional TORNADO® T1, too.

ges

tooth belt drive

d areas, lobes d outside the hamber

anging takes place in he usual service time

n-free housing ction

den media will be ed easily

mobile version e with/without front cover

ign is made ng to customer

TORNADO® T.Proc®

MAXIMUM VERSIONS FOR THE PROCESS INDUSTRY

NETZSCH TORNADO[®] Rotary Lobe Pumps T.Proc[®] – Operating Parameters

Range		Madal	Flowrate at nominal speed range (theoretical)**	Speed (nominal) recommended range	Flowrate at max. speed (theoretical)**	Speed max.	Discharge pressure (max.) continuous/	Displacement (theoretical)	Flange connections	Pi mate
	Kange	Model	((0.00100.00.)		intermitted			
			appr. m ³ /h	rpm	m³/h	rpm	bar	l/r	mm/ANSI	
	T2	08/8	1 to 7,6	100 to 500	10,5	800	8/10	0,23	32/1,5″	ā
	T2	06/12	2 to 11	100 to 500	17	800	6/8	0,35	50/2″	ā
	T1	MB-1	3 to 14	100 to 500	23	800	6/8	0,47	65/2,5″	metal
	T1	MB-2	4 to 20	100 to 500	32	800	6/8	0,67	80/3″	metal
	T2	04/45 08/45	8 to 39	100 to 500	46	600	4/6 8/10	1,27	80/3″	metal
	T2	08/45	8 to 39	100 to 500	46	600	8/10	1,27	80/3″	ā
	T2	03/70 06/70	12 to 58	100 to 500	70	600	3/5 6/8	1,90	100/4″	metal
	T2	06/70	12 to 58	100 to 500	70	600	6/8	1,90	100/4″	ā
	T2	04/100 08/100	16 to 82	100 to 500	99	600	4/6 8/10	2,74	125/5″	metal
	T2	08/100	16 to 82	100 to 500	99	600	8/10	2,74	125/5″	ā
	T2	08/200	41 to 161	150 to 500	200	600	8	5,72	150/6″	metal
	T2	03/140 06/140	24 to 119	100 to 500	142	600	3/5 6/8	3,95	125/5″	metal
	Т2	06/140	24 to 119	100 to 500	142	600	6/8	3,95	125/5″	ā
	T2	06/300	60 to 226	150 to 500	300	600	6	7,95	200/8″	metal
	T1	XLB-2	30 to 151	100 to 500	166	550	4/6	5,03	150/6″	metal
	Т2	04/200 08/200	41 to 161	150 to 500	200	600	4/6 8/10	5,07	150/6″	metal
	T1	XLB-3	43 to 214	100 to 500	235	550	4/6	7,12	150/6″	metal
	T2	03/300 06/300	50 to 240	100 to 500	300	550	3/5 6/8	7,95	200/8″	metal
	T1	XLB-4	60 to 302	100 to 500	332	550	4/6	10,06	200/8″	metal
	T1	XLB-6/2	121 to 604	100 to 500	604	500	4/5	20,12	250/10″	metal
	T1	XLB-8/2	181 to 905	100 to 500	905	500	3/5	30,18	250/10″	metal

* Temperature, depending on elastomer: 100° C, custom-made: 140° C

** Each flow rate can generally be covered with the conventional TORNADO® T1, too.

Pump head aterials (wetted)

material

- all metall
- all metall
- etal/elastomere*
- etal/elastomere*
- etal/elastomere*
- all metall
- etal/elastomere*
- all metall
- etal/elastomere*
- all metall
- etal/elastomere*
- etal/elastomere*
- all metall
- etal/elastomere*
- tal/elastomere*
- tal/elastomere*
- etal/elastomere*
- etal/elastomere*
- etal/elastomere*
- etal/elastomere*
-


TORNADO® T.Sano®

UNCOMPROMISING HYGIENE IN FOOD AND COSMETICS INDUSTRY


NETZSCH TORNADO[®] Rotary Lobe Pumps T.Sano[®] – Operating Parameters

Range	Model	Flowrate at nominal speed range (theoretical)	Speed (nominal) recommended range	Flowrate at max. speed (theoretical)	Speed max.	Discharge pressure (max.) continuous/ intermitted	Displacement (theoretical)	Connections	Pump head materials (wetted)	Surface quality (product-contacted surfaces)
		appr. m ³ /h	rpm	m³/h	rpm	bar	l/r	mm	material	Ra
T2*	08/8	0,5 to 7	100 to 300	10,5	800	8	0,23	32	all metal**	0,8
T2*	06/12	2 to 11	100 to 500	16,5	800	6	0,35	50	all metal**	0,8
Τ2	08/45	8 to 39	100 to 500	46	600	8/10	1,27	80	all metal**	0,8
Τ2	06/70	12 to 58	100 to 500	70	600	6/8	1,90	100	all metal**	0,8
T2	08/100	16 to 82	100 to 500	99	600	8/10	2,74	125	all metal**	0,8
T2	06/140	24 to 119	100 to 500	142	600	6/8	3,95	125	all metal**	0,8

* available in smooth surface design: T.Sano® Smooth ** Temperature depending on the sealing material: 150 °C







The NETZSCH Group is an owner-managed, international technology company with headquarters in Germany. The Business Units Analyzing & Testing, Grinding & Dispersing and Pumps & Systems represent customized solutions at the highest level. More than 3,800 employees in 36 countries and a worldwide sales and service network ensure customer proximity and competent service.

Our performance standards are high. We promise our customers Proven Excellence – exceptional performance in everything we do, proven time and again since 1873.

The NETZSCH Business Unit Pumps & Systems offers with NEMO® progressing cavity pumps, TORNADO® rotary lobe pumps, NOTOS® multi screw pumps, macerators/grinders, dosing technology and equipment custom built and challenging solutions for different applications on a global basis.

Proven Excellence.

NETZSCH Pumpen & Systeme GmbH Geretsrieder Straße 1 84478 Waldkraiburg Germany Tel.: +49 8638 63-0 info.nps@netzsch.com

